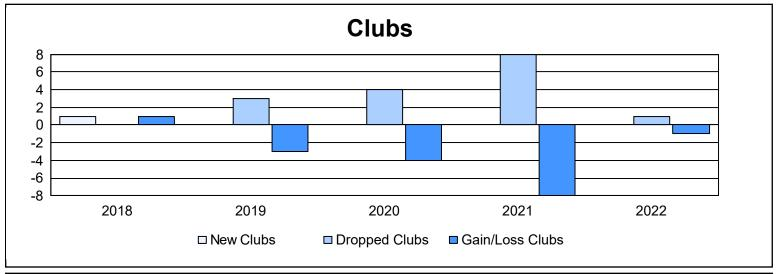
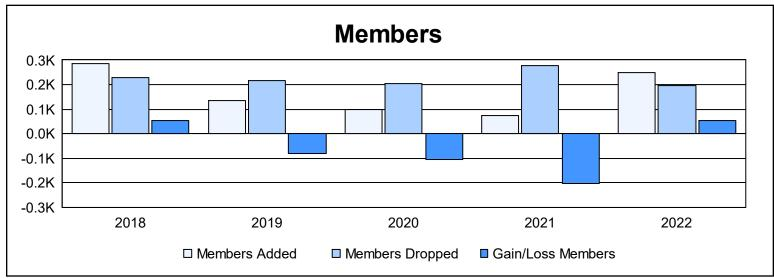
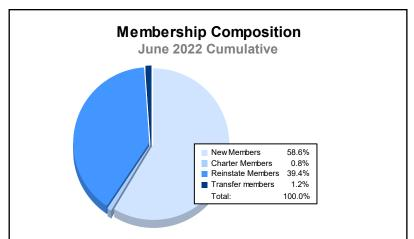
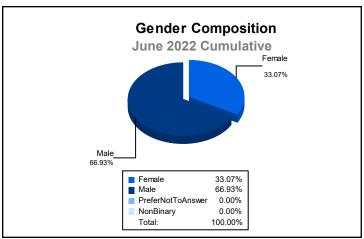
District 2 A1 As of June 2022 Cumulative

Year	New Clubs	Dropped Clubs	Gain/ Loss Clubs	New Members	Charter Members	Reinstate Members	Transfer Members	Total Member Added	Total Members Dropped	Gain/ Loss Members
2017-2018	1	0	1	247	23	7	7	284	230	54
2018-2019	0	3	-3	117	1	8	9	135	215	-80
2019-2020	0	4	-4	93	0	2	3	98	204	-106
2020-2021	0	8	-8	65	0	4	4	73	276	-203
2021-2022	0	1	-1	146	2	98	3	249	194	55
Average	0	3	-3	134	5	24	5	168	224	-56









MBR0065 Page 2 of 2 1/10/2023 2:31:27AM